Reducing soaring bird mortality at wind farms: does shut down-on-demand work?

Alexandre H. Leitão1, Ricardo Tomé2, Filipe Canário2, Nadine Pires3, Patrícia Rodrigues1

- 1 Biota Lda, Portugal
- 2 The BiodiversityConsultancy, UK
- 3 Finerge SA, Portugal







Wind farms and birds

MAJOR THREATS

- 1 Disturbance
- 2 Habitat destruction
- 3 Mortality by collision

The impacts of wind farms on birds are site-, structure- and species-specific.



Collisions

- Soaring birds are amongst the most susceptible groups to collision with wind turbines;
- Different risk situations in different scenarios:
 - Migratory flyways
 - Breeding areas
 - Wintering grounds
- Most vulnerable sites include areas that aggregate or attract birds



Collisions

- Soaring birds are amongst the most susceptible groups to collision with wind turbines;
- Different risk situations in different scenarios:
 - Migratory flyways
 - Breeding areas
 - Wintering grounds
- Most vulnerable sites include areas that aggregate or attract birds




Our Sustainable Future

The company's sustainability is something we're very proud of and something candidates are very curious about. There are always a lot of questions around this topic that mainly come from our press coverage.

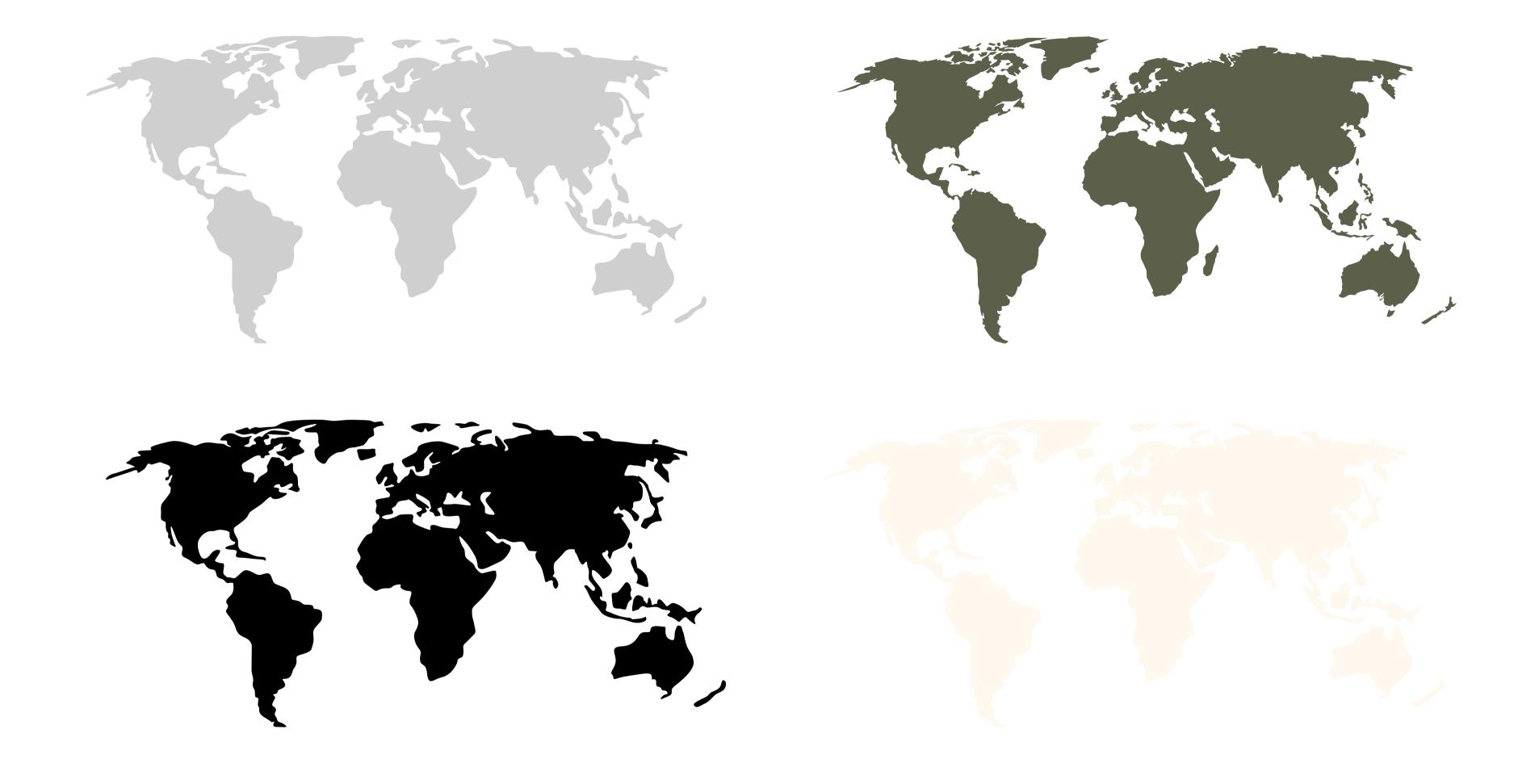


Drag and drop your photo or video! Click the sample photo or video and delete. Select yours from the uploads tab, drag, and then drop inside the frame!

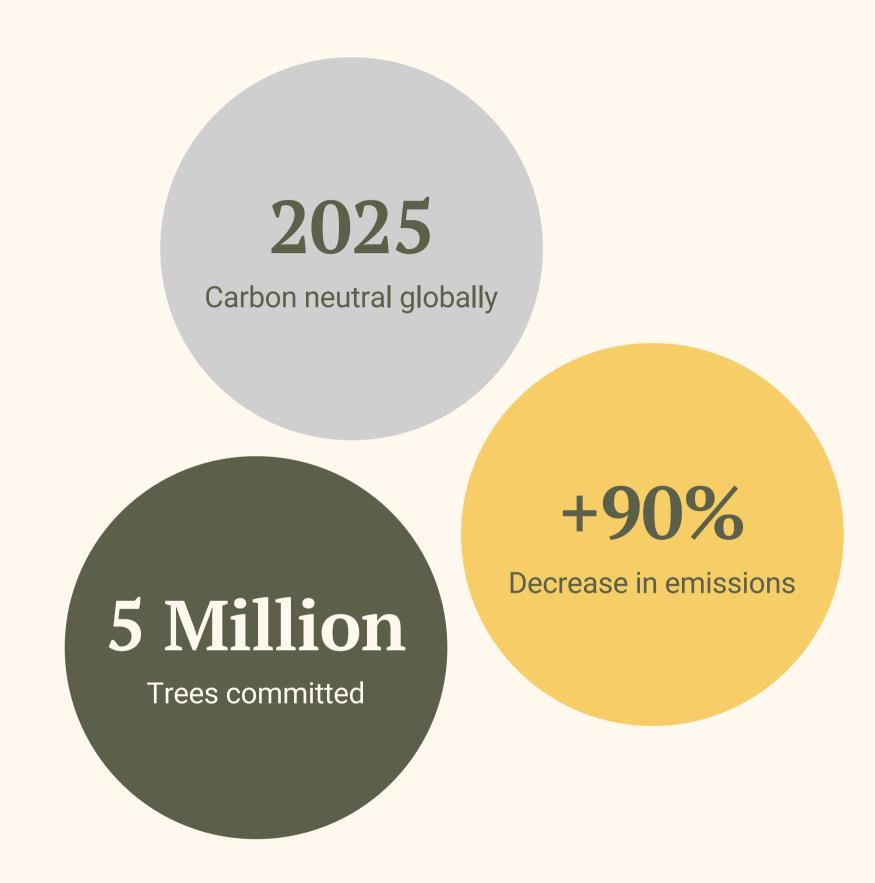






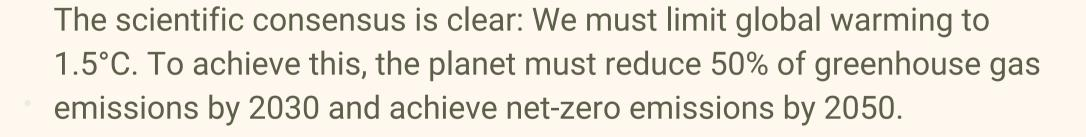


Wind farms and birds: Major threats







We're taking bold climate action



Our company is building a more sustainable future by tackling climate change and improving our ability to decrease emissions.



We're excited about our big goals





Going Beyond Net Zero



Making our Offices
Sustainable



Meeting **Decarbonization Targets**


Drag and drop your photo or video! Click the sample photo or video and delete. Select yours from the uploads tab, drag, and then drop inside the frame!

BACK TO AGENDA PAGE

Onto Net Zero

Our company operations have been carbon-neutral since 2025. We've now entered the Onto Net Zero phase, where we focus on regeneration, increasing our impact, healing the planet, and entirely removing other greenhouse gas emissions.





Sustainable Offices



Procurement

We source our fresh food from farms that practice regenerative agriculture and our amenities from social enterprises.



Reducing Waste

We employ new waste management systems, compost all our organic waste, and have removed single-use plastics from our office.



Renewable Energy

We are working on matching our renewable energy generation and usage on a daily basis.



Decarbonization



Carbon Offsets

These are just starting points for us, with our focus moving toward carbon credits.




Impactful Credits

We're focusing on removal credits, which take carbon dioxide from the atmosphere through nature-based sequestration like reforestation.

Let's continue to build a more sustainable future together!

We still have a long way to go, and it won't be easy, but this is the most worthwhile endeavor of our generation.



Share our initiatives for a sustainable future with candidates and your network!





Share our initiatives via Social Media

@reallygreatsite

Resource Page

Use these design resources in your Canva Presentation. Happy designing!

Delete or hide this page before presenting.



















































Resource Page

Find the magic and fun in presenting with Canva Presentations. Press the following keys while on Present mode!

Delete or hide this page before presenting.

B for blur **C** for confetti **D** for a drumroll **M** for mic drop **O** for bubbles **Q** for quiet Any number from **U** for unveil

0-9 for a timer

Resource Page

Presenting live not your thing?
No worries! Record your Canva
Presentation your audience can
watch at their own pace.

Don't forget to delete or hide this page before presenting.

Click the Share button on the top right corner of your screen and select 'Present and Record.'

Click 'Go to recording studio,' where you can choose the video and audio source for your video presentation.

Feel free to choose the 'No camera' option and record your voice only.

Start recording, and press pause in between takes if you have to.

Once you're done, download your Canva Presentation in **MP4 file format** or get a link to your Talking Presentation and share it with others.

You can also record a video inside the editor! Go to 'Uploads' and click on 'Record yourself'.